주제별 어휘력 강화 과정

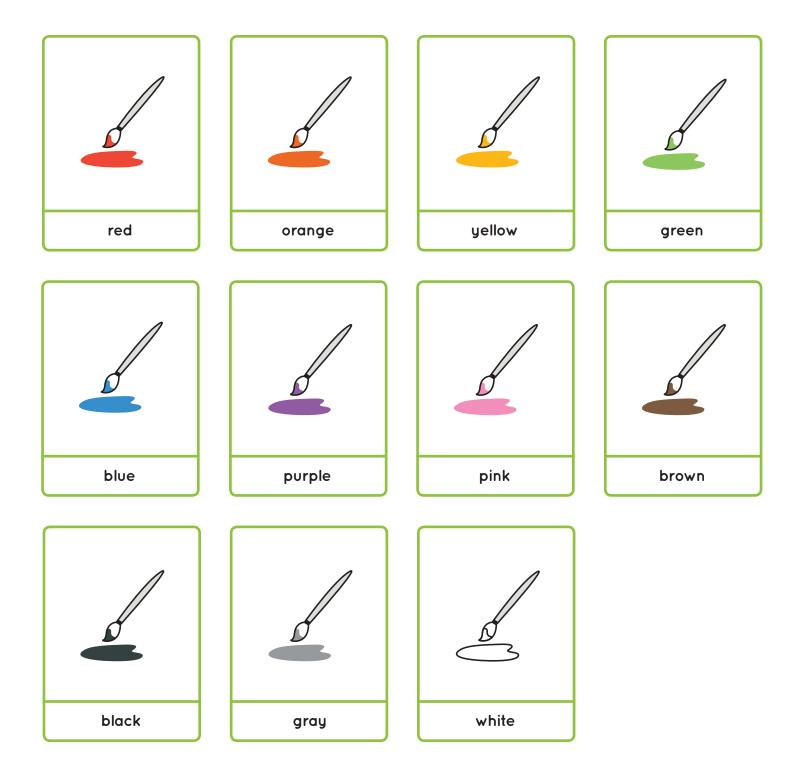
Nords Bank For your fluent English

+ SAVING VOCA

Speaking CH.Lab

Unit 1






Copyright 2018, Red River Press Inc. For use by ESL Library members only. (VERSION 1.1)



3 Word Choice



Colors Word Bank

Word Search







a	V	С	е	t	ο	g	f	t	U
g	S	е	b	р	U	r	р	Ι	е
е	r	n	d	b	t	v	W	а	Ι
q	m	е	y	r	S	ο	h	r	b
р	r	n	е	ο	b	р	i	n	k
b	v	d	U	n	Ι	r	t	y	i
r	t	g	р	y	a	w	е	g	a
0	U	b	Ι	U	е	h	i	m	k
w	h	i	r	е	y	U	a	b	g
n	t	f	d	·y	···e··	···•	···•	···o··	•••••

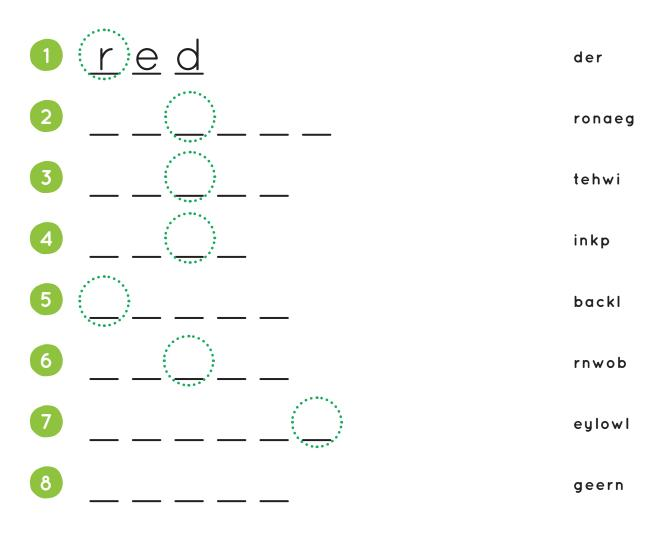








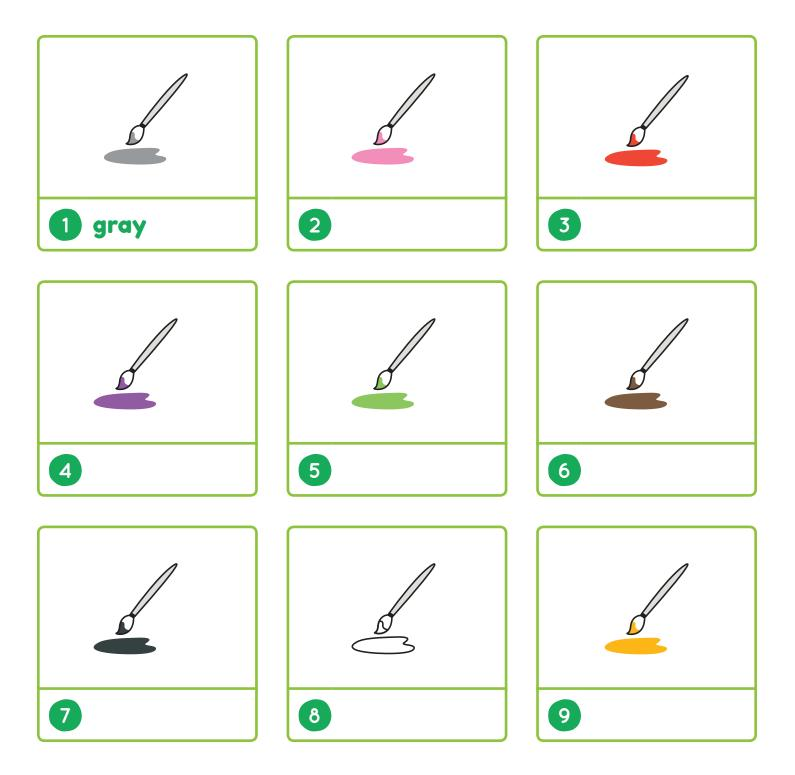


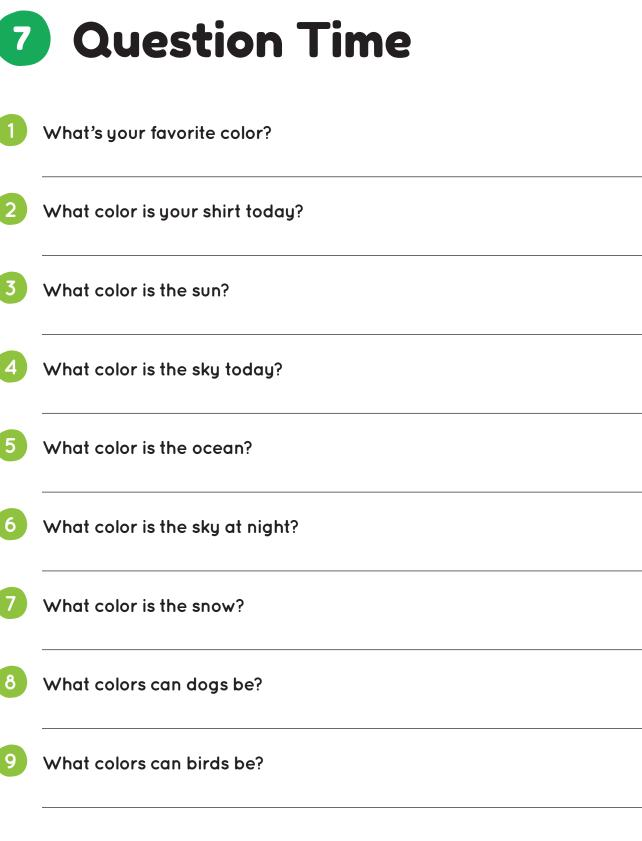


Use the letters in the circles to make a new word.











Write the number next to the picture.





2 Matchup

1.	В	3. A	5. E	7. D
2.	С	4. F	6. H	8. G

3 Word Choice

1.	purple	5.	orange
2.	black	6.	yellow
3.	blue	7.	red
4.	gray	8.	green

6 Spelling Bee

- 1. gray
- 2. pink
- 3. red
- 4. purple
- 5. green



Answers will vary. This task can be completed individually with written answers, orally in pairs or groups, or both.

8 Listening

Play the recording or read the following out loud:

- 1. brown
- 2. pink
- 3. red
- 4. black
- 5. orange
- 10.yellow

7. green

8. purple

9. white

6. brown

7. black

8. white

9. yellow

11. gray

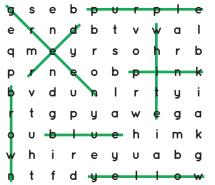
6. blue

Spelling Note:

Exercise 7 shows the American spelling of the words *Color, Gray,* and *Favorite*. Most other English-speaking countries spell these words this way: *Colour, gray,* and *Favourite*. Make it a challenge for your students to find these words in the lesson and see if they know the alternate spellings.

avcetog ftu

Word Search





1. red

4

- 2. orange
- 3. white
- 4. pink
- 5. black

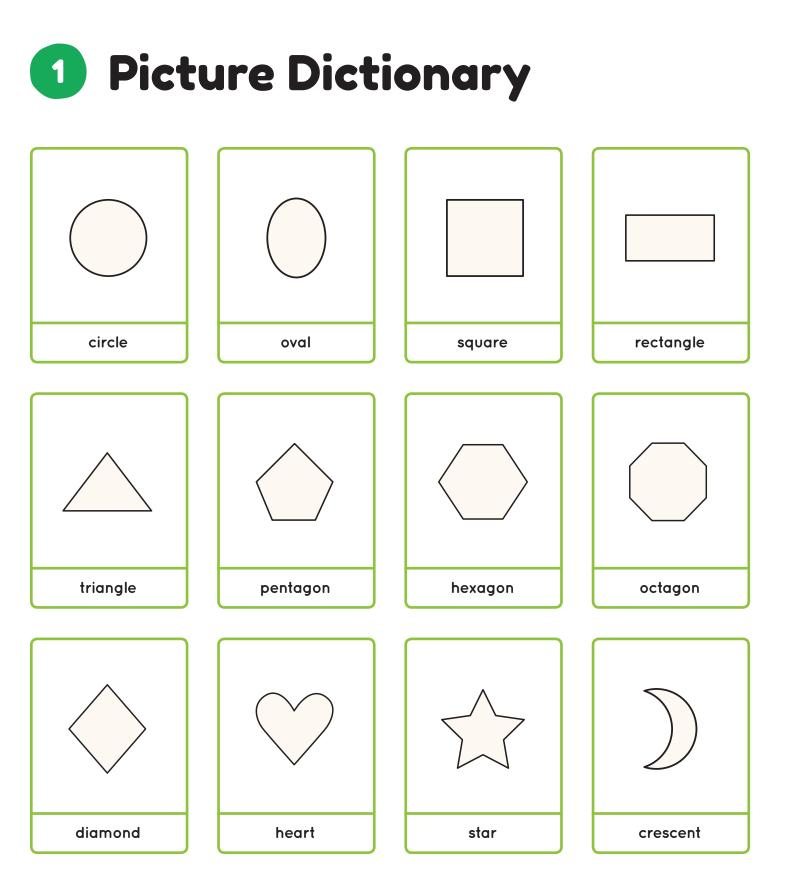
6. brown

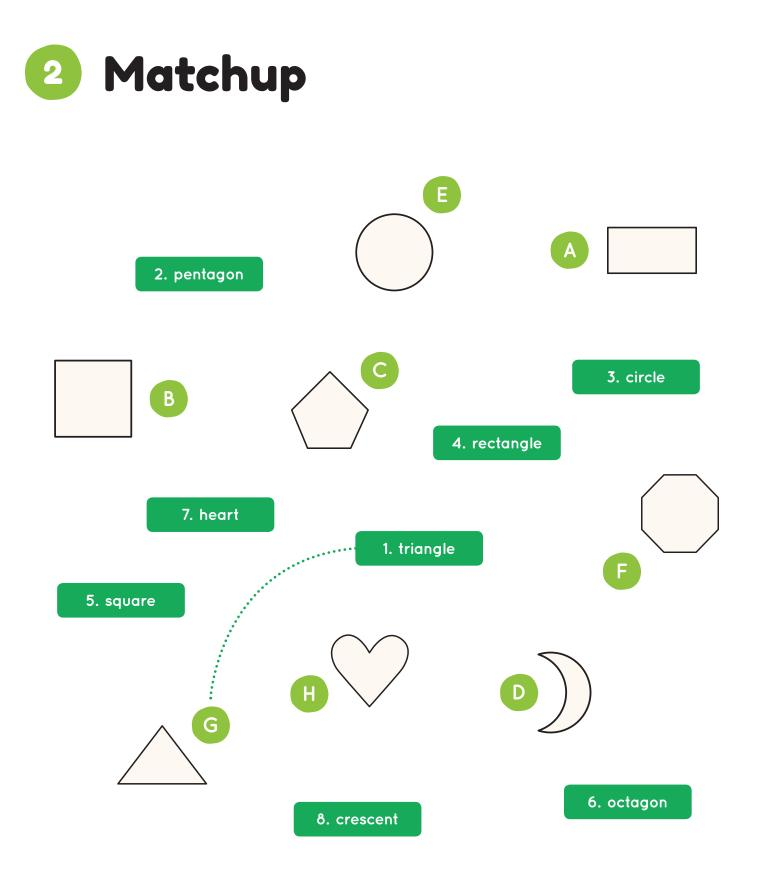
7. yellow

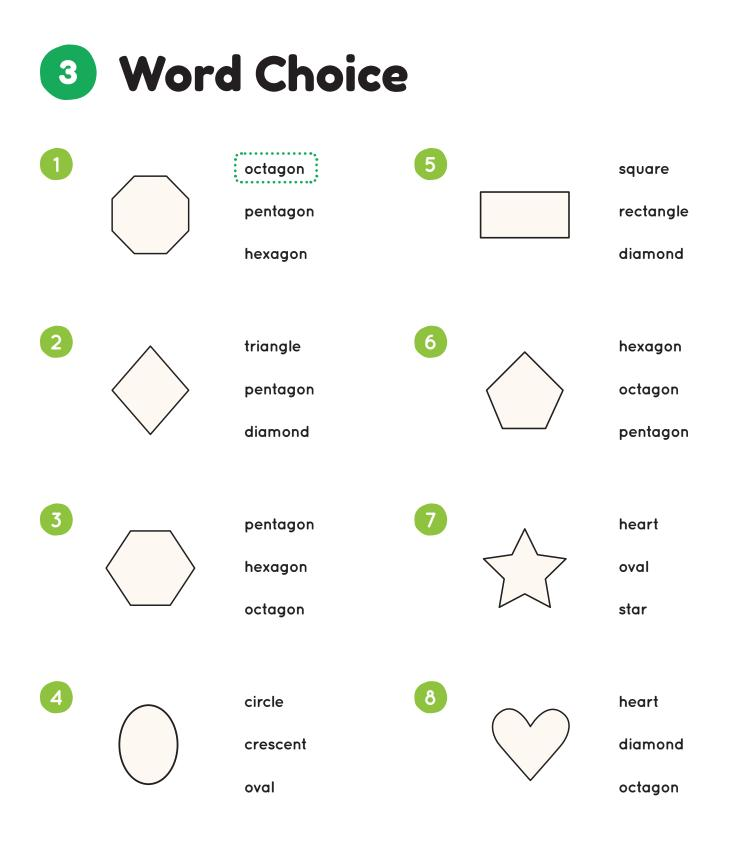
8. green

9. rainbow

Unit 2






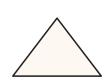


Shapes Word Bank








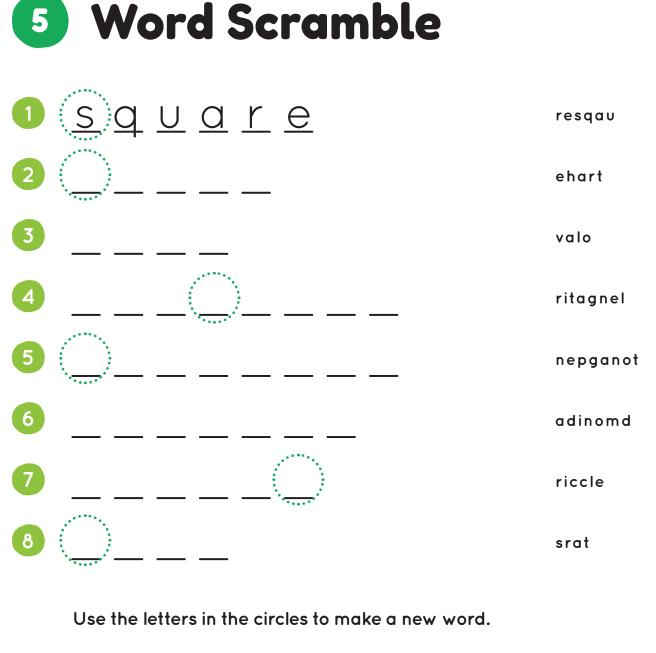


r	t	а	n	g	Ι	е	t	U	С
е	с	r	е	S	с	е	n	t	е
С	g	а	r	е	y	Ζ	р	с	r
						i			t
a	q	n	е	y	h	y	t	r	W
n	s	q	U	a.	r	е	Z	с	i
g	0	g	Ι	f	r.	. i	b	Ι	a
I	v	a	t	r					m
е	V	ο	d	i	a	m	0	n	d
0	t	r	i	а	n	g	I	е	р






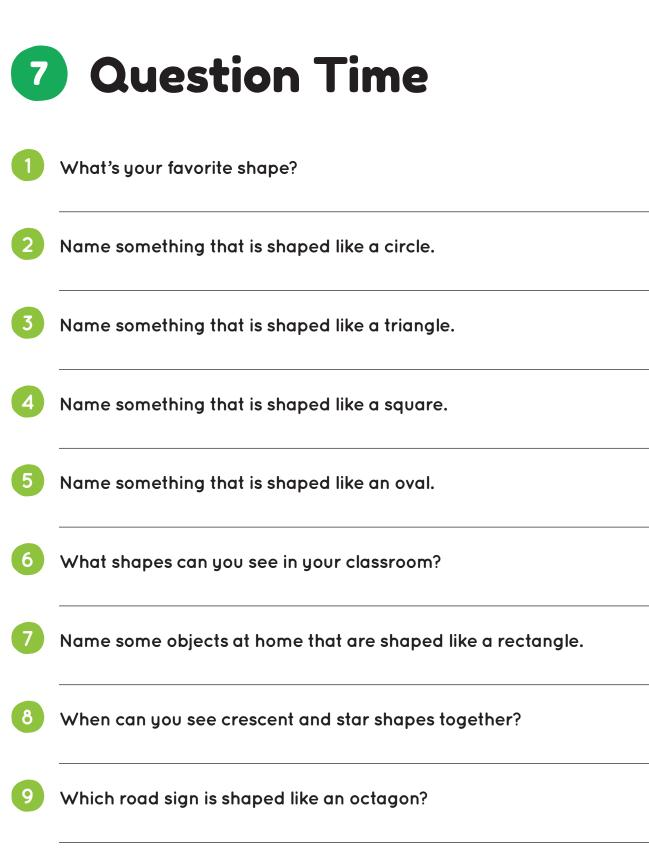






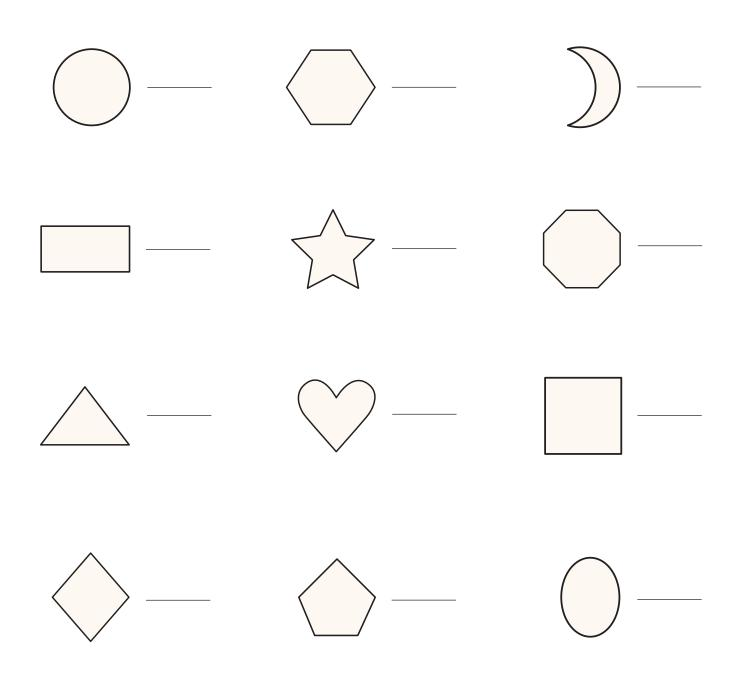








Write the number next to the picture.





1 Picture Dictionary

After reviewing the shapes, young learners can color them in.

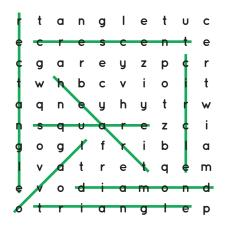
2 Matchup

1. G	3. E	5. B	7. H
2. C	4. A	6. F	8. D

3 Word Choice

1.	octagon	5.	rectangle
2.	diamond	6.	pentagon
3.	hexagon	7.	star
4.	oval	8.	heart





5 Word Scramble

- 1. square
- 2. heart
- 3. oval
- 4. triangle
- 5. pentagon

- 6. diamond
- 7. circle
- 8. star
- 9. shapes

6 Spelling Bee

- 1. hexagon
- 2. square
- 3. circle
- 4. rectangle
- 5. triangle

- 6. crescent
- 7. heart
- 8. diamond
- 9. star



Answers will vary. This task can be completed individually with written answers, orally in pairs or groups, or both.

(continued on the next page...)



8 Listening

Play the recording or read the following out loud:

- 1. star
- 7. heart
- 2. oval

- 8. circle
- 3. square 9. rectangle
- 4. triangle
- 10.octagon 11. crescent
- pentagon
 hexagon
- o. nexugon
- 12. diamond

Spelling Note:

Exercise 7 shows the American spelling of the word *Favorite*. Most other English-speaking countries spell it this way: *Favourite*. Make it a challenge for your students to find this word in the lesson and see if they know the alternate spelling.

•